





Contactless Power System

SYSTEMS IN MOTION







Contactless power systems for your applications



Skillet conveyors

EMS – electric monorail systems



Transfer cars

Sorting technology





Operating principle
AGV – automated guided
Skillet conveyors
Transfer cars
EMS – electric monorail sy
Sorting technology
Clean-room technology
Elevator systems
Primary inverter unit
Wayside equipment/layout
Data transfer
Voltage regulation/track g
Services

VAHLE CPS[®] – Systems in motion

The abbreviation "CPS®" stands for "Contactless Power System." This system supplies power to mobile electrical consumers without any contact. The power is inductively conduct-Benefit from ed from a stationary (primary) conductor to a mobile consumer. A unique feature of CPS[®] is that data can also be transmitted via this primary conductor.

VAHLE CPS[®] has been continuously developed since 1997 and is now used in more than 450 operational plants in a wide range of industries. This includes VAHLE's vast know-how in finding problem-oriented solutions together with the customer.

VAHLE A

CONTENTS

	4 - 5
vehicles	6 – 7
	8 - 9
	10 - 11
/stems	12 – 13
	14 – 15
	16 – 17
	18 – 19
	20 – 21
t methods	22 – 23
	24 – 25
uidance	26
	27

- A large variety of possibilities
- Our technical know-how
- Our unique technology

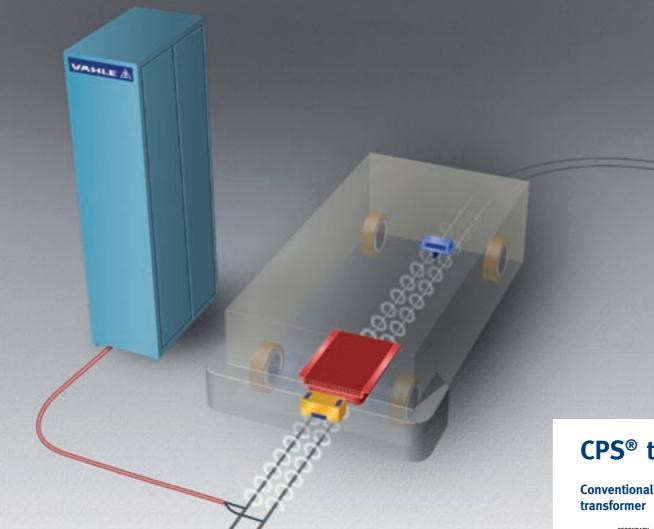
VAHLE 🏝

OPERATING PRINCIPLE

Innovative development

During the development of the CPS[®] technology, a strong focus was put on important criteria such as efficiently covering a wide range of performance, multiple areas of application, but also the greatest possible level of environmental compatibility. A particularly high degree of efficiency as well as extremely good electromagnetic compatibility (EMC/EMF) result, for example, from exceptionally low track current of only 70 A (with special applications even only 35 A!).

In addition to pure power supply, additional system features such as inductive data transfer and inductive track guidance were integrated into the CPS® in order to meet diverse material handling requirements.





Track guidance



General **CPS[®]** operating principle

Transformer principle

VAHLE-CPS[®] technology provides electrical energy without any mechanical contact. It works on the induction principle similar to a transformer's primary/secondary transfer. In a transformer, the primary and secondary windings are on a common, closed ferromagnetic core. CPS® technology, on the other hand, "stretches" the primary winding to a long loop and places the secondary winding onto an open ferromagnetic core. This allows relative motion of the two windings. The transmission behavior is optimized by using a high transmission frequency of 20 kHz.


CPS® technology


E-shaped pick-up

High frequency

The CPS® primary inverter converts the customer's existing three phase alternating current into single phase alternating current with a frequency of 20 kHz. The primary cable is charged with constant current by means of an interface circuit. The voltage induced in the pick-up coil is rectified and adapted to the consumer requirements.

Power supply



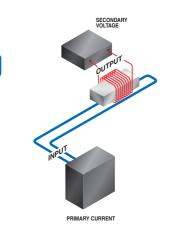


Data transfer



VAHLE A

- Absolutely maintenance-free
- Highest availability
- Wide power range
- Best EMC/EMF behavior
- High degree of efficiency
- Integrated data transfer
- Integrated track guidance



Flat pick-up

AGV – AUTOMATED GUIDED VEHICLES



Flat pick-up systems for automated guided vehicles

The pick-up unit ensures the inductive acceptance of the energy provided by the primary conductor. There are different types of pick-ups available, depending on the area of application.

Flat pick-up PS o8

350 W/500 W with heat sink Capacity (nom./peak) 170 W without heat sink Output voltage 24 VDC Dimensions (LxWxH) 310 x 210 x 98 Protection class IP54 Weight 7.3 kg



- Pick-up system with integrated power electronics - Optionally with 24-27 VDC output for battery charging


Parallel connection of several pick-up systems possible

Flat pick-up PS 18

Capacity	1.3 kW at 60% ED
(nom./peak)	2 kW max. 3 min.
Output voltage	560 VDC
Dimensions (LxWxH)	765 x 360 x 80
Protection class	IP54
Weight	26.3 kg

Flat pick-up PS 19

Capacity	2 kW at 60% ED
(nom./peak)	3 kW max. 3 min.
Output voltage	560 VDC
Dimensions (LxWxH)	895 x 360 x 80
Protection class	IP54
Weight	31.5 kg



- Pick-up system with integrated power electronics - Additional 24 VDC output as auxiliary voltage Parallel connection of several pick-up systems possible

Flat pick-up PS 18 compact

Capacity	1.3 kW at 60% ED
(nom./peak)	2 kW max. 3 min.
Output voltage	560 VDC
Dimensions (LxWxH)	395 x 360 x 185
Protection class	IP54
Weight	27.3 kg

Flat pick-up PS 19 compact

Capacity	2 kW at 60% ED
(nom./peak)	3 kW max. 3 min.
Output voltage	560 VDC
Dimensions (LxWxH)	455 x 360 x 185
Protection class	IP54
Weight	32.5 kg



- Additional 24 VDC output as auxiliary voltage - Parallel connection of several pick-up systems possible

Advantages for automated guided vehicles

- Barrier-free track path
- Complex track layouts possible
- System can easily be expanded
- Battery or UltraCap charging during travel • Absolutely maintenance-free
- Highest availability
- Insensitive to dirt

Flat pick-up PU 18/PU 18 compact

Capacity	1.3 k
(nom./peak)	2 kV
Dimensions (LxWxH)	
PU 18	620
PU 18 compact	370
Protection class	IP54
Weight	22 k

Flat pick-up PU 19/PU 19 compact

Capacity	2 k
(nom./peak)	3 k
Dimensions (LxWxH)	
PU 19	705
PU 19 compact.	455
Protection class	IP5
Weight	24



- Pick-up only in connection with a separate voltage regulation (see page 26) Parallel connection of several pick-up systems to one voltage regulation possible

Data transfer



- Date transfer via primary conductor (see page 25)



• Trouble-free functionality even in damp conditions • Data transfer and track guidance via primary cable

> kW at 60% ED W max. 3 min.

x 360 x 80 x 360 x 185 g

W at 60% ED kW max. 3 min.

5 x 360 x 80 5 x 360 x 185 54 kg

AGV

VAHLE

In the past, mainly batteries or underground conductor lines were used to supply automated guided vehicles (AGV) with power. Today, more and more contactless, inductive power supply units are being deployed. In connection with a track guidance which is also inductive, the user can benefit from a completely smooth floor surface. This increases plant availability substantially as the system is nearly insensitive to dirt, oil or other types of contaminants. Thanks to the vast variety of available pickup units, an inductive supply to automated guided vehicles of virtually any size category is possible.

Track guidance



- Inductive track guidance via primary conductor (see page 26)

VAHLE 🏝

SKILLET CONVEYOR



Flat pick-up systems for skillet conveyors

The pick-up unit ensures the inductive acceptance of the energy provided by the primary cable. There are different types of pick-ups available, depending on the area of application.

U-shaped pick-up systems for skillet conveyors

The coil encompasses the primary cable in the U-shaped design. Owing to the particularly efficient electromagnetic coupling, high perfor-mance is provided even with small pick-up construction sizes.


Flat pick-up PS 18

Capacity	1.3 kW at 60% ED
(nom./peak)	2 kW max. 3 min.
Output voltage	560 VDC
Dimensions (LxWxH)	765 x 360 x 80
Protection class	IP54
Weight	26.3 kg

Flat pick-up PS 19

possible

Capacity	2 kW at 60% ED
(nom./peak)	3 kW max. 3 min.
Output voltage	560 VDC
Dimensions (LxWxH)	895 x 360 x 80
Protection class	IP54
Weight	31.5 kg



- Pick-up system with integrated power electronics - Additional 24 VDC output as auxiliary voltage - Parallel connection of several pick-up systems

Flat pick-up PS 18 compact

Capacity	1.3 kW at 60% ED
(nom./peak)	2 kW max. 3 min.
Output voltage	560 VDC
Dimensions (LxWxH)	395 x 360 x 185
Protection class	IP54
Weight	27.3 kg

Flat pick-up PS 19 compact

Capacity	2 kW at 60% ED
(nom./peak)	3 kW max. 3 min.
Output voltage	560 VDC
Dimensions (LxWxH)	455 x 360 x 185
Protection class	IP54
Weight	32.5 kg



- Pick-up system with integrated power electronics - Additional 24 VDC output as auxiliary voltage - Parallel connection of several pick-up systems possible

Advantages for skillet conveyors


- No wear and tear on mechanical components
- Absolutely maintenance-free
- Highest availability
- Insensitive to dirt
- Data transfer via primary cable

Flat pick-up PU 18/PU 18 compact

Capacity	1.3 l
(nom./peak)	2 kV
Dimensions (LxWxH)	
PU 18	620
PU 18 compact	370
Protection class	IP54
Weight	22 k

Flat pick-up PU 19/PU 19 compact

Capacity	2 k
(nom./peak)	3 k
Dimensions (LxWxH)	
PU 19	705
PU 19 compact	455
Protection class	IP5
Weight	24



- Pick-up only in connection with a separate voltage regulation (see page 26) Parallel connection of several pick-up systems to one voltage regulation possible

Data transfer



- Date transfer via primary cable (see page 25)

VAHLE

• Trouble-free and safe "threading" on transfer stations

• Trouble-free functionality even in damp conditions

SKILLET **CONVEYOR**

Conventional power supplies (conductor lines) underneath skillet platforms require high maintenance because they are sensitive to contaminations. Whereas no maintenance is required when using CPS[®] technology. In addition, due to the contactless transfer, mechanical damage of power supply components is generally ruled out even in critical track sections such as at lifting stations and transfer stations.

kW at 60% ED W max. 3 min.

x 360 x 80 x 360 x 185 kg

W at 60% ED kW max. 3 min.

5 x 360 x 80 5 x 360 x 185 54 kg

U-shaped pick-up PP 25/F

Capacity (nom./peak) ... 470 W/1200 W Output voltage 400 VDC ... 690 VDC Dimensions (LxWxH) 108 x 110 x 210 Protection class IP54 Weight 5 kg



- Pick-up system with passive power electronics - Parallel connection of several pick-up systems possible

VAHLE 🗥

TRANSFER CAR



Flat pick-up systems for transfer cars

The pick-up unit ensures the inductive acceptance of the energy provided by the primary cable. There are different types of pick-ups available, depending on the area of application.

Flat pick-up PS o8

.. 350 W/500 W with heat sink Capacity (nom./peak) 170 W without heat sink Output voltage 24 VDC Dimensions (LxWxH)... 310 x 210 x 98 Protection class IP54 Weight 7.3 kg



- Pick-up system with integrated power electronics - Optionally with 24-27 VDC output for battery charging
- Parallel connection of several pick-up systems possible

Flat pick-up PS 18

Capacity	1.3 kW at 60% ED
(nom./peak)	2 kW max. 3 min.
Output voltage	560 VDC
Dimensions (LxWxH)	765 x 360 x 80
Protection class	IP54
Weight	26.3 kg

Flat pick-up PS 19

Capacity	2 kW at 60% ED
(nom./peak)	3 kW max. 3 min.
Output voltage	560 VDC
Dimensions (LxWxH)	895 x 360 x 80
Protection class	IP54
Weight	31.5 kg



- Pick-up system with integrated power electronics - Additional 24 VDC output as auxiliary voltage - Parallel connection of several pick-up systems possible

Flat pick-up PS 18 compact

Capacity	1.3 kW at 60% ED
(nom./peak)	2 kW max. 3 min.
Output voltage	560 VDC
Dimensions (LxWxH)	395 x 360 x 185
Protection class	IP54
Weight	27.3 kg

Flat pick-up PS 19 compact

.... 2 kW at 60% ED Capacity ... (nom./peak) 3 kW max. 3 min. Output voltage 560 VDC Dimensions (LxWxH) 455 x 360 x 185 Protection class IP54 Weight 32.5 kg



- Pick-up system with integrated power electronics - Additional 24 VDC output as auxiliary voltage Parallel connection of several pick-up systems possible

Advantages for transfer cars


- Barrier-free track path
- Absolutely maintenance-free
- Highest availability
- Insensitive to dirt
- Trouble-free functionality even in damp conditions
- Data transfer via primary cable

Flat pick-up PU 18/PU 18 compact

Capacity	1.3 k
(nom./peak)	2 kV
Dimensions (LxWxH)	
PU 18	620
PU 18 compact	370
Protection class	IP54
Weight	22 k

Flat pick-up PU 19/PU 19 compact

Capacity	. 2 k
(nom./peak)	3 k
Dimensions (LxWxH)	
PU 19	. 705
PU 19 compact	. 455
Protection class	. IP5
Weight	. 24



- Pick-up only in connection with a separate voltage regulation (see page 26) Parallel connection of several pick-up systems to one voltage regulation possible

VAHLE

kW at 60% ED W max. 3 min.

x 360 x 80 x 360 x 185 kg

kW at 60% ED kW max. 3 min.

5 x 360 x 80 5 x 360 x 185 54 24 kg

TRANSFER CAR

In the heavy industry (e.g. steel plants or aluminum plants), general warehouse technology or even in the clean-room technology, rail-mounted transfer cars are frequently used for transporting material between the different working stations or storage facilities. If the CPS® technology is used for supplying power, the track is completely free of disturbing installations (conductor lines, cable reel or similar) and is traversable without obstruction for possible cross traffic.

Data transfer



- Date transfer via primary conductor (see page 25)

EMS - ELECTRIC MONORAIL SYSTEM



U-shaped pick-up systems for electric monorail systems

VAHLE's twin conductor system specifically developed for this application has proven its suitability for its excellent EMF and EMC behavior. The coils in U-shaped design "encompass" the primary cable.

U-shaped pick-up PU 14

Capacity (nom./peak) ... 900 W/1800 W Output voltage 250 VAC Dimensions (LxWxH)..... 155 x 139 x 152 Protection class IP54 Weight 3.72 kg



- Pick-up only in connection with a separate voltage regulation (see page 26) Parallel connection of several pick-up systems to one voltage regulation possible

Advantages for electric monorail systems

- "C1" conformity
- Usable for complex track layouts
- abrasion
- No restriction to travel speed
- Absolutely maintenance-free
- Highest availability
- Insensitive to dirt
- Trouble-free functionality even in damp conditions
- Data transfer via primary cable

U-shaped pick-up PP 25/H

Protection class IP54

Weight

possible


Capacity (nom./peak) ... 470 W/1200 W

..... 5 kg

nin

- Pick-up system with passive power electronics - Parallel connection of several pick-up systems

Data transfer



- Date transfer via primary cable (see page 25)

VAHLE

• No contamination of conveyed material due to carbon

• Easy installation due to special fixture technology

EMS

In the automotive industry, but also in other industries, an electric monorail system (EMS) is used as rail-bound conveying means with numerous individually driven vehicles (carriers). At the same time, the runway is used as support profile and carries the CPS® components necessary for the power supply and control supply to save space. Branches are created using track switches. Lifters are used for transporting the payload onto other manufacturing levels or for coupling different production steps.

Using CPS[®] technology increases plant availability substantially because-thanks to contactless power supply—no abrasive wear occurs and therefore makes the system maintenance-free.





U-shaped pick-up systems for sorting technology

Power supply components must meet high demands with respect to exceedingly narrow space conditions as well as very high travel speeds usually occurring in the sorting technology. There is a range of U-shaped pick-ups which can be installed in a compact manner in order to fulfill these requirements.

U-shaped pick-up PU 11

Capacity (nom./peak)	300 W/900 W
Output voltage	U ₀ = 110125 VAC, 20kHz
	U _N =75105 VAC, 20kHz
Dimensions (LxWxH)	150 X 73 X 95.5
Protection class	IP54
Weight	1.26 kg



- Pick-up only in connection with a separate voltage regulation (see page 26) Parallel connection of several pick-up systems to one voltage regulation possible

Advantages for sorting technology

- No restriction to travel speed
- No noise is generated
- Absolutely maintenance-free
- Highest availability
- Insensitive to dirt
- Trouble-free functionality even in damp conditions
- Data transfer via primary cable

U-shaped pick-up PU 14

Capacity (nom./peak) ... 900 W/1800 W Output voltage 250 VAC, 20 kHz Dimensions (LxWxH)..... 155 x 139 x 152 Protection class IP54 Weight 3.72 kg

- Pick-up only in connection with a separate


- Parallel connection of several pick-up systems to

voltage regulation (see page 26)

one voltage regulation possible

U-shaped pick-up PK 31

Capacity (nom./peak).... 300 W/900 W Dimensions (LxWxH) 114 x 75 x 65 Protection class IP65 Weight 1.2 kg



- Pick-up for very confined installation spaces - Necessary separate rectifier unit is available (optional)



SORTING **TECH-NOLOGY**

For transporting and sorting luggage items, packages and other general cargo, socalled distribution centers use large sorting equipment which presorts the arriving cargo and prepares it for further transport to different target destinations. Using CPS[®] technology increases plant availability substantially because—thanks to contactless power supply—no abrasive wear occurs and therefore makes the system maintenance-free.

CLEAN-ROOM TECHNOLOGY



U-shaped pick-up systems for clean-room technology

Due to the very high electrical drive capacity often used in cleanroom technology, the use of U-shaped or E-shaped pick-ups is a suitable option. These designs in particular have an extremely good coupling quality to the track conductor's magnetic field and therefore enable optimum power transfer.

U-shaped pick-up PU 14

Capacity (nom./peak) ... 900 W/1800 W Output voltage 250 VAC, 20 kHz Dimensions (LxWxH)..... 155 x 139 x 152 Protection class IP54 Weight 3.72 kg



- Pick-up only in connection with a separate voltage regulation (page 26)
- Parallel connection of several pick-up systems to one voltage regulation possible

U-shaped pick-up PP 25/H

Capacity (nom./peak) ... 470 W/1200 W Protection class IP54 Weight 5 kg



- Pick-up system with passive power electronics - Parallel connection of several pick-up systems possible

Advantages for clean-room technology

- No contamination of the environment caused by carbon abrasion
- Absolutely maintenance-free
- Highest availability
- Insensitive to dirt
- Data transfer via primary cable

E-shaped pick-up PU 22

Capacity (nom./peak) ... 10 kW/22 kW Output voltage 225 VAC, 20 kHz Dimensions (LxWxH)..... 250 x 420 x 322 Protection class IP54 Weight 29 kg



- Pick-up only in connection with a separate voltage regulation (page 26)
- Parallel connection of several pick-up systems to one voltage regulation possible

• Clean-room class 1 in accordance with US Fed. Std. 209

• Trouble-free functionality even in damp conditions

CLEAN-ROOM TECH-NOLOGY


Special operating conditions such as high travel speeds, extremely difficult environmental influences but also high demands on clean production environment (clean room) require a special form of power supply. Due to the contactless transmission, the CPS® technology is the optimum solution to meet exactly these requirements. Meanwhile, this technology is very frequently used for stacker cranes or OHT conveyors in the clean-room technology, for example.

ELEVATOR SYSTEMS



Flat pick-up and U-shaped pick-up for elevators

Depending on required capacity and existing installation space at the elevator cab, both flat pick-ups and U-shaped pick-ups are suitable for this application.




Flat pick-up PS 18

. 1.3 kW at 60% ED Capacity ... (nom./peak) 2 kW max. 3 min. Output voltage 560 VDC Dimensions (LxWxH)..... 765 x 360 x 80 Protection class IP54 Weight 26.3 kg

Flat pick-up PS 19

Capacity 2 kW at 60% ED (nom./peak) 3 kW max. 3 min. Output voltage 560 VDC Dimensions (LxWxH)..... 895 x 360 x 80 Protection class IP54 Weight 31.5 kg



- Pick-up system with integrated power electronics - Additional 24 VDC output as auxiliary voltage Parallel connection of several pick-up systems possible

Advantages for elevators

- Unlimited travel speed
- Unlimited elevation heights
- Ideal for inclined elevators
 - Absolutely maintenance-free
 - Highest availability
 - Insensitive to dirt

 - Data transfer via primary cable

U-shaped pick-up PP 25/H Capacity (nom./peak) ... 470 W/1200 W Output voltage 400 VDC ... 690 VDC Dimensions (LxWxH)..... 108 x 110 x 210 Protection class IP54

Weight



- Pick-up system with passive power electronics - Parallel connection of several pick-up systems possible

VAHLE

• Trouble-free functionality even in damp conditions

ELEVATOR SYSTEMS

As an alternative to the traveling cable, the CPS[®] technology perfectly meets the requirements in case power needs to be supplied to an elevator cab maintenance-free and fail-safe, regardless of the ambient conditions. Whether it is for the standard elevator or the inclinator: This alternative offers elevator systems completely new opportunities without any restrictions to speed or elevation heights.

..... 5 kg

Data transfer



(see page 25)



PRIMARY **INVERTER UNIT**

Primary inverter switch cabinet

As the centerpiece of the contactless power supply, the primary inverter delivers the required electrical power for all mobile consumers located on the conveying track. Standard three-phase alternating current of 400 V/50 Hz is initially converted to singlephase alternating current of 20 kHz and then fed to the conveying track at a constant current of 70 A. A suitable diagnostics interface is available for displaying or monitoring the actual operating condition.



ALCONT OF

0.0

G

Complete cabinet 11 kW

Capacity (nom./peak)	8.8 kW/11 kW
Supply voltage	3 x 400 VAC
Protection class	IP54
Temperature range	0 – 30 °C
Dimensions (HxWxD)	2000 X 1200 X 500
	+ 200 mm socket

Complete cabinet 45 kW

Capacity (nom./peak).... 36 kW/45 kW Supply voltage..... 3 x 400 VAC Protection class IP54 Temperature range o – 30 °C Dimensions (HxWxD) 2000 x 1200 x 500 + 200 mm socket

- Operational cabinet unit
- Technical design depending on conveyor system
- Design according to customer specifications
- Several cabinets can be interconnected for large
- systems with a high power requirement



Mounting plate 11 kW

Capacity (nom./peak).... 8.8 kW/11 kW Temperature range 0 – 30 °C Dimensions (WxH) 700 x 1900

Mounting plate 45 kW

Capacity (nom./peak).... 36 kW/45 kW Supply voltage...... 3 x 400 VAC Protection class IPoo Temperature range o – 30 °C Dimensions (WxH) 700 x 1900

and completely wired

- current
- supplying the conveying track

Compact cabinet 4 kW

Capacity (nom./peak).... 3.2 kW/4 kW Supply voltage...... 3 x 400 VAC Protection class IP54 Temperature range 0 – 30 °C Dimensions (HxWxD) 630 x 800 x 300

- Operational for the connection to the primary conductor
- Very compact construction
- Highly suitable for small stand-alone systems
- Integration into larger systems possible

VAHLE A

PRIMARY **INVERTER UNIT**

- All 20 kHz CPS[®] components are pre-mounted

- Installation in a present power switch cabinet - Supply with 400 V, three-phase alternating

- Electricity of 20 kHz on side of output for

The primary inverter units shown here are generally suitable for all areas of application mentioned in this catalog. From a technical and economical aspect, an optimum adaptation to the respective conditions of the conveying track is ensured due to the available, wide-ranging performance grading scale. Whether you need a complete cabinet, mounting plate or compact device—our experienced project team will always be glad to help you select the best suitable components.



WAYSIDE EQUIPMENT





VAHLEA

Wayside equipment

A loop (primary cable) must be installed along the track to supply the mobile consumers with the power created in the primary inverter unit. Depending on the type of conveying system, the primary cable can be laid underground, i.e. into the floor, or above ground, such as on the runway beam. Compensation boxes must be installed along the track for long distances in order to compensate for the unwanted track inductivity caused by the line.

Track compensation KB 10

Dimensions (HxWxD) 194 x 154 x 100 Protection class IP65 Weight..... 1.5 kg

- Compact design

- Positioning near track possible

- A box positioned every 33 to 44 m

Primary cable 8x4

Area of application Floor skid conveyor Diameter 15.7 mm ... 0.49 kg/m Weight ..



- For standard applications
- Single insulated copper conductors - Easy installation by means of standard cable
- tools

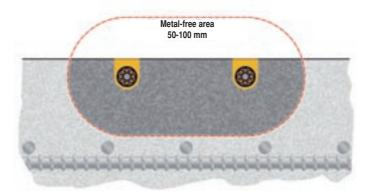
Primary cable HF 25

Area of application EMS Diameter 11 mm Weight. 0.28 kg/m



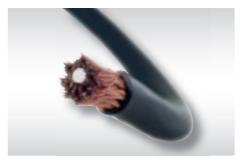
- For EMS and sorting technology applications - Special conductor made of single insulated copper braid

- Small outside diameter



Primary cable HF 50

Area of application Floor skid conveyor/crane plants Diameter 16.5 mm Weight 0.56 kg/m

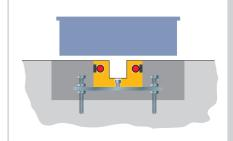


- For very long track sections

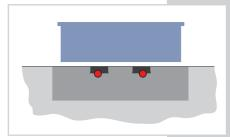
- Special conductor made of single insulated copper braid
- Very low power loss due to large conductor cross section



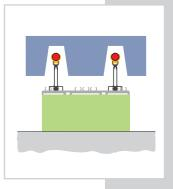
LAYOUT METHODS



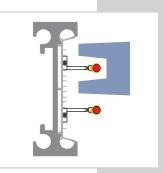




Sample for cable arrangement: Cable laid directly into the floor



Sample for cable arrangement: Cable on supports



Sample for cable arrangement: Cable in an EMS profile

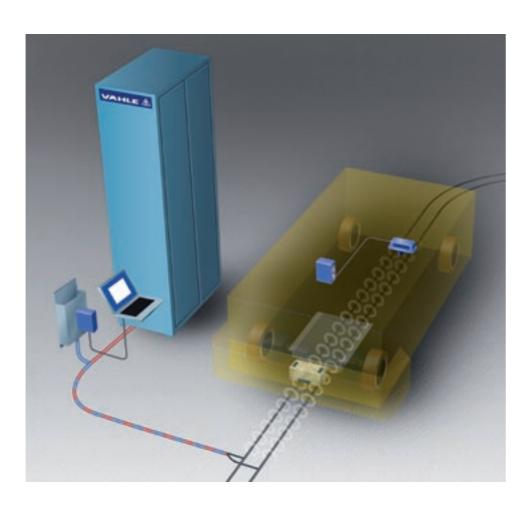


DATA TRANSFER





In many cases, it is necessary—besides supplying power to the drive motors-to transmit corresponding control signals from a central PLC control system to the conveyor system's mobile consumer. Because a free radio transmission is quickly limited due to the susceptibility to interference, the usage of the power supplied to the present primary conductor offers an alternative to ensure an interference immune data transfer. This concept of the integrated data transfer "VAHLE Powercom[®] CPS[®]" is designed for a safe transmission of control data with a data rate of 187.5 kBit/s based on a standard RS485 interface as featured by the Profibus DP, for example.



Transceiver TU 01

Area of application	Floor skid conveyor/EMS
Supply voltage	24 VDC
Transmission rate	19.2 kBit/s187.5 kBit/s
Dimensions (LxWxH)	40 x 111 x 74
Protection class	IP40
Weight	500 g



- Connection to the antenna or charging coupler - RS485 interface e.g. for Profibus DP

Charging coupler CC

Area of application	Floor skid conveyor/EMS
Supply voltage	24 VDC
Dimensions (LxWxH)	162 x 380 x 145
Protection class	IP10
Weight	4 kg



- Stationary arrangement at the beginning of the track
- Modulates the data stream of the stationary transceivers to a carrier frequency and transmits it to the primary cable

Data transfer benefits with VAHLE Powercom[®] CPS[®]

- No additional components are necessary along the track by simultaneously using the primary cable for transmitting the data signal
- Data rate up to 187.5 kBit/s
- Absolute interference immune transmission due to the high frequency distance to the currently common radio transmission systems
- Subsequent changes to the number of vehicles or to the mechanical environment can be easily made without carrying out a complex HF field analysis
- Fully transparent transmission of the data signal without modifying the programming software

ANT F/ANT E antenna

Area of application vehicle side
ANT F in combination
with F-shaped pick-up
ANT E in combination with
U-shaped pick-up
Dimensions (LxWxH)
ANT F 100 x 238 x 85
ANT F 100 x 150 x 85
Weight
ANT F 1.3 kg
ANT E 1.0 kg
Protection class IP65



- Arrangement on the vehicle
- Receives the carrier frequency from the primary cable and forwards this frequency to the transceiver on the vehicle side for demodulation

RF-termination box AB

Area of application	Flo
Supply voltage	24
Dimensions (LxWxH)	600
Protection class	IP5
Weight	32



- RF-termination of the data transmission path - Undesirable RF- reflections are filtered out



DATA TRANSFER

oor skid conveyor/EMS VDC 0 x 760 x 210 kg

25



Voltage regulation

A wide range of voltage regulation units for providing supply voltages on the vehicle side of the conveyor system deviating from the 560 VDC supply commonly available can be supplied. These voltage regulation units are connected downstream from the pick-up units and provide application-specific custom voltages, such as for charging batteries or UltraCaps.

Voltage regulation RE 7.1

Area of application	Floor skid conveyor/EMS
Capacity	· · ·
(nom./peak)	pick-up connected,
(nom, peak)	max. 3 kW
Output valtere	
Output voltage	
	Auxiliary voltage 24VDC
Dimensions (LxWxH)	
Protection class	IP54
Weight	5.8 kg



- For PU18/19 and PU14 series pick-ups

- Connection for a pick-up

CPS® track guidance sensor SS-01 / 02

Area of application	Floor skid conveyor
Output signal	4-20 mA, 0-20 mA,
	0-10 V, 0-5 V, Profibus
Dimensions (LxWxH)	160 x 80 x 60
Protection class	IP65
Weight	0.35 kg



- Inductive track guidance via primary conductor - Also suitable for switches and transfers

Voltage regulation RE 7.4

Area of application	Floor skid conveyor/EMS
Capacity	depends on the
(nom./peak)	pick-up connected,
	1.3 kW – 3 kW at
	60% ED max. 2 kW – 9 kW
Output voltage	Battery charging/UltraCap
	24 VDC, 48 VDC
	Standard: 288680 VDC
	Auxiliary voltage 24 VDC
Dimensions (LxWxH)	320 X 320 X 203
Protection class	21
Weight	16 kg



- For PU18/19 and PU14 series pick-ups - Connection of up to four PU14s or one PU 18/19 - Also for direct charging of batteries or UltraCaps

Voltage regulation RE 22

Area of application Crane plants	
Capacity for 1 pc PU 22	
(nom./peak) 12.5 kW/20 kW –	
for 2 pieces PU 22	
25 kW/40 kW	
Output voltage 288680 VDC	
Auxiliary voltage 24 VDC	
Dimensions (LxWxH) 660 x 328 x 290	
Protection class IP20	
Weight 25.65 kg	



- For PU22 series pick-ups - Connection for upto two pick-ups

We can develop custom solutions for your company

The successful range of VAHLE systems is rounded off by a comprehensive range of services tailored to meet our customer's requirements, including

- System design
- Project management
- Commissioning
- Engineering
 - Installation supervising
 - After-sales service
 - Product training courses
 - Plant care packages

We will be glad to apply our expertise to developing just the right solutions for your company. Give us a call and arrange an appointment to learn more about VAHLE systems and services to meet your requirements.







SERVICES



VAHLE A



Powerails





Insulated conductor systems



Powerail enclosed conductor systems





Cable reels



SMG – Slotted Microwave Guide



Heavy enclosed conductor system



CPS® – Contactless Power System



Kamen/Germany +49(0)2307/704-0 www.vahle.de · info@vahle.de